

2026 Audition Guide

High School Alto

Table of Contents

- I. Audition Timeline
- II. Scholarship Information
- III. Recording Submission Guidelines
- IV. Recording Tips and Suggestions
- V. Judging Criteria
- VI. How to Upload Your Recording(s)
- VII. Audition Repertoire

I. Audition Timeline

Early Audition Deadline: May 21, 2025
Regular Audition Deadline: September 10, 2025

After the regular audition deadline, auditions will be accepted on a rolling basis until **December 31, 2025** for the HPS New York program, and **April 22, 2026** for our London HPS program. Please note that rolling auditions will only be considered based on remaining ensemble needs.

Application Requirements:

- 1. Complete Online Enrollment
- 2. Provide a Teacher Reference
- 3. Complete the Performing Biography Form
- 4. Submit Your Audio Recording(s)

For more information regarding these application requirements, please visit the Application Details page on our website for the program for which you are applying.

II. Scholarship Information

Partial scholarships are available to ensure that performers of all economic backgrounds may participate in this unique performance honor.

Partial tuition assistance is available to qualified students each year based upon financial need, scholastic merit, and leadership achievement. We also take all scholarship applicants into account for our diversity, equity, and inclusion (DEI) scholarship.

Submission of a scholarship application is required to be considered for an award; however, you will only need to submit one application to be considered for all scholarships for which you are eligible. The scholarship application will be made available following program acceptances.

The scholarship application link can be found on our website under the "Scholarships" tab, or by following the link: honorsperformance.org/scholarships.

III. Recording Submission Guidelines

Please review the following requirements before completing and submitting your recording.

- Recordings may not be engineered, edited, or enhanced in any manner.
- To qualify for the program, you must play all music in the Audition Repertoire section of this guide.
- Begin each piece by saying your full name and the instrument or voice part for which you are auditioning.
- Recordings should be audio only (no videos) and should be in MP3 or M4A format only. <u>Please note</u>: We will do our best to notify students if we encounter a problem with an audition recording, but we cannot guarantee the Selection Board will be able to review your submission if it is not submitted in the required format.
- When naming the file, please include your first and last name, as well as the instrument or voice part for which you are auditioning (i.e.: Pedro Pascal-Viola Audition.mp3).
- You may audition on more than one instrument and you may audition as both an instrumentalist and a vocalist. In both cases, you should complete Online Enrollment once, submitting only one teacher reference and one performing biography. You'll need to submit a separate recording for each instrument/voice part on which you wish to apply.

Please note: The audition upload form can be submitted only once per applicant. If you are applying on more than one part, please submit the form only when you are ready to upload your audition recordings for all parts.

IV. Recording Tips and Suggestions

- Recording your audio on a phone or tablet is fine. A professional microphone is not necessary.
- Place the recording device on a flat surface with the microphone unobstructed.
- Check sound levels after you record to ensure sound is not distorted in loud passages and inaudible in soft passages.
- Listen to your final recording *in its entirety* to ensure that there is no extra sound, distortion, or noises before, during, or after your performance.

V. Judging Criteria

- 1. **Tone Quality** (resonance, control, clarity, focus, consistency, warmth)
- 2. **Intonation** (accuracy to printed pitches)
- 3. **Rhythm** (accuracy of note/rest values, duration, pulse, steadiness, meter adherence)
- 4. Technique (artistry, attacks and releases, control of ranges, musical/mechanical skill)
- 5. Interpretation/Musicianship (style, phrasing, tempo, dynamics, emotional involvement)
- 6. Diction/Bowing/Articulation

VI. How to Upload Your Recording(s)				AUDITION		
1	Login to your my.honorsperformance.org online porta			l. □ ■ Teacher Reference		
2	On the top banner, click on Enrollment Forms and Information Scroll down the page to the golden "Audition" banner and click on Submit Your Audition Recording(s). On the Audition Recording Upload Form, read the submission guidelines, and fill out the information on this first page before clicking Submit Audition Recording(s). Choose the voice part or instrument for which you are submitting your audition, and upload your audio recording through the First Part Recording 1 box. Please ensure that your audition audio is labeled correctly (see III. Recording Submission Guidelines in this document for clarification). If you are uploading extra recordings, feel free to use the remaining two upload boxes to submit these recordings. If you wish to submit an audition on a second or third part or instrument, follow the instructions in the form for these extra submissions.		□ □ Performing Biography□ Submit Your Audition Recording(s)			
3			Audition Recording Upload Form IMPORTANT: Before you record your audition materials, please review the application instructions on our website to ensure all requirements are met. When you are ready to submit your audition recording(s), please upload your MP3 or M4A audio files using the tool below. Please note the following submission guidelines: You may upload up to three files for each part on which you are applying.			
4			You may apply on up to three parts: one voice part and two instruments, or three instruments if not submitting a voice audition. The part(s) you indicate below will be the only parts evaluated by our Selection Board. Please upload one or more recordings for all parts for which you wish to be considered. The maximum submission size for all recordings combined of 25MB. Please upload all your recordings in one submission. This form will not accept additional recordings once it has been submitted. Applicant Name*			
5			Proffit test Last Name			
6						
7						
	Otherwise, decline these questions and click		Orag and drop here or <u>Browse files</u> Max file size: 10 MB			
•			Please	ensure your recording follows the requirements outlin	ned on the application page before submitting.	
	Submit Audition Recording(s).	I would like to audition on a second part (instruments only - choral applicants may apply for one part only)*				
	O Yes O No					
	Second Part: Instrument Type* O Strings O Percussion O Please note: Choral applicants may only Second Part Recording 1*					
		Please ensure your recording follows the requirements outlined on the application page before submitting.				



2026 Audition Guide

High School Alto

VII. Audition Repertoire

<u>Please read the instructions on this page carefully.</u> For more information regarding your audition recording requirements, please view the *Application Details* page on our website for the program for which you wish to apply.

Choral Audition Procedure:

This Audition Guide includes two versions of the same piece, *Where'er You Walk* by G. F. Handel, in two separate keys. **Please choose the key that aligns best with your abilities and range.** Do not perform both versions of this piece.

There is a pre-recorded accompaniment track assigned to each version of this piece. **It is required to have the accompaniment track audible during your audition recording.**

Version One

<u>Performance Notes</u>: Please choose the key that aligns best with your abilities and range. Do not perform both versions of this piece. It is required to have the accompaniment track audible during your audition recording.

<u>Accompaniment Track</u>: Click the link below or scan the QR code to access the accompaniment track for version one of *Where'er You Walk* by G. F. Handel in F Major.

Where'er You Walk F Major Accompaniment Track





Please See Next Page


Where'er You Walk Alto 1

G.F. Handel









Version Two

<u>Performance Notes</u>: Please choose the key that aligns best with your abilities and range. Do not perform both versions of this piece. It is required to have the accompaniment track audible during your audition recording.

<u>Accompaniment Track</u>: Click the link below or scan the QR code to access the accompaniment track for version one of *Where'er You Walk* by G. F. Handel in Eb Major

Where'er You Walk Eb Major
Accompaniment Track



Please See Next Page

Where'er You Walk Alto 2

G.F. Handel



